

100%

EVOLUTION

Machine Learning EE514 – CS535

#### **Perceptron Classifier**

Zubair Khalid

School of Science and Engineering Lahore University of Management Sciences

https://www.zubairkhalid.org/ee514 2021.html

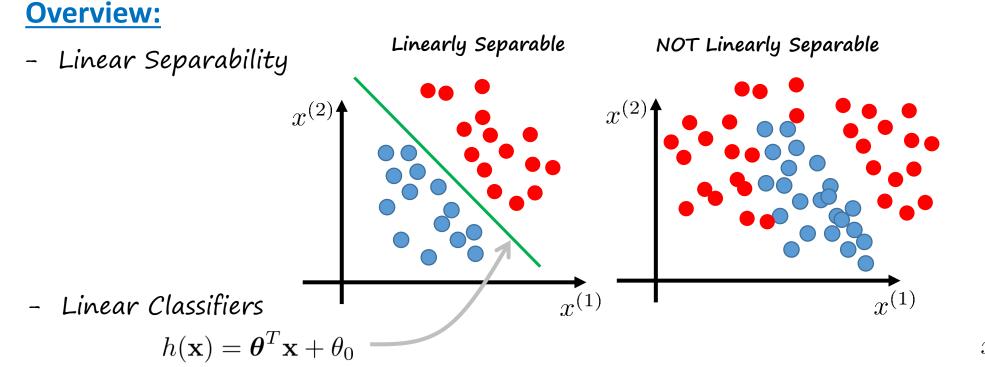


# Outline

- Perceptron and Perceptron Classifier
- Perceptron Learning Algorithm
  - Geometric Intuition
- Perceptron Learning Algorithm Convergence



# **Linear Classifiers**



• line in 2D, plane in 3D, hyper-plane in higher dimensions.

#### <u>We have studied three classifiers:</u>

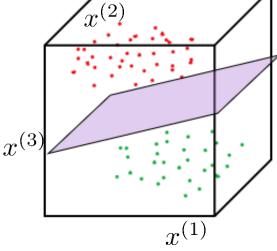
– kNN (Instance)

A Not-for-Profit University

- Naïve Bayes (Generative)
- Logistic Regression (Discriminative)
  LUMS

#### More Discriminative Classifiers:

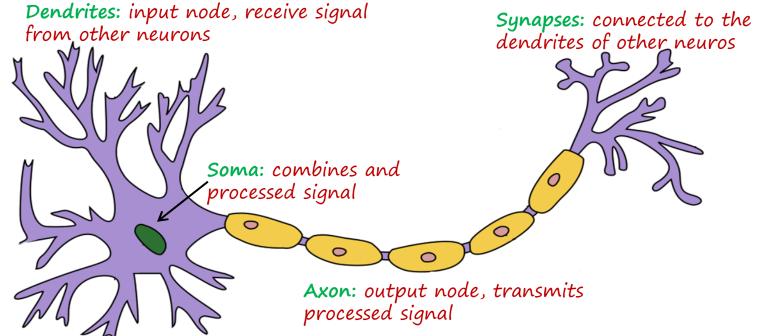
- Perceptron
- Support Vector Machines



### McCulloch-Pitts (MP) Neuron:

- McCulloch (neuroscientist) and Pitts (logician) proposed a computational model of the biological neuron in 1943.

### **Biological Neuron (Simplified illustration):**





- Neuron is fired or transmits the signal when it is activated by the combination of input signals.



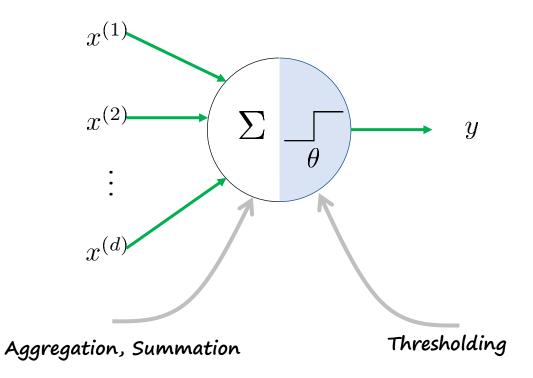
Source: McCulloch-Pitts Neuron — Mankind's First Mathematical Model Of A Biological Neuron | by Akshay L Chandra | Towards Data Science

### **McCulloch-Pitts (MP) Neuron:**

- *d* number of boolean inputs  $x^{(1)}, x^{(2)}, \dots, x^{(d)} \in \{0, 1\}$ .
- Boolean output,  $y \in \{0, 1\}$ .
- If sum of inputs is less than  $\theta$ , the output is zero and one otherwise.
- $\theta$  is a thresholding parameter that characterizes the neuron.
- Mathematically;

$$y = \begin{cases} 1 & \text{if} & \sum_{i=1}^{d} x^{(i)} \ge \theta \\ 0 & \text{if} & \sum_{i=1}^{d} x^{(i)} < \theta \end{cases}$$

• Idea: Fire the nueron if at least  $\theta$  number of inputs are active.



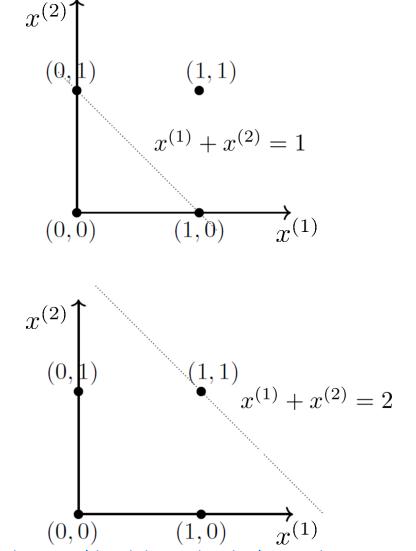
### **McCulloch-Pitts Neuron (MP) - Examples:**

• OR of two inputs.

• AND of two inputs.

UMS

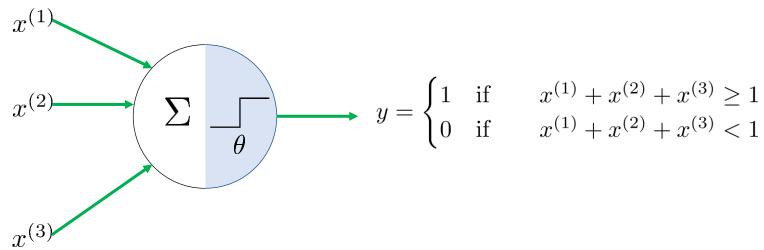
$$x^{(1)} \qquad \sum \qquad 2 \qquad \qquad y = \begin{cases} 1 & \text{if} \qquad x^{(1)} + x^{(2)} \ge 2 \\ 0 & \text{if} \qquad x^{(1)} + x^{(2)} < 2 \end{cases}$$



A Not-for-Profit University Source: McCulloch-Pitts Neuron – Mankind's First Mathematical Model Of A Biological Neuron | by Akshay L Chandra | Towards Data Science

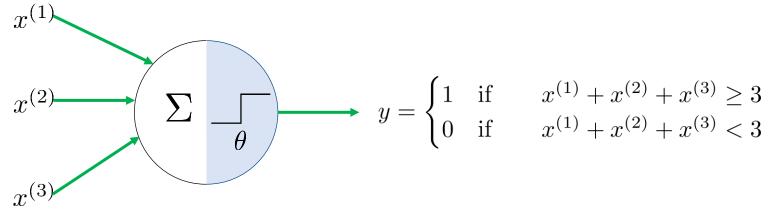
#### **McCulloch-Pitts Neuron (MP) - Examples:**

• OR of three inputs.



• AND of three inputs.

MS



A Not-for-Profit University Source: Mcculloch-Pitts Neuron — Mankind's First Mathematical Model Of A Biological Neuron | by Akshay L Chandra | Towards Data Science

### **McCulloch-Pitts (MP) Neuron – Limitations:**

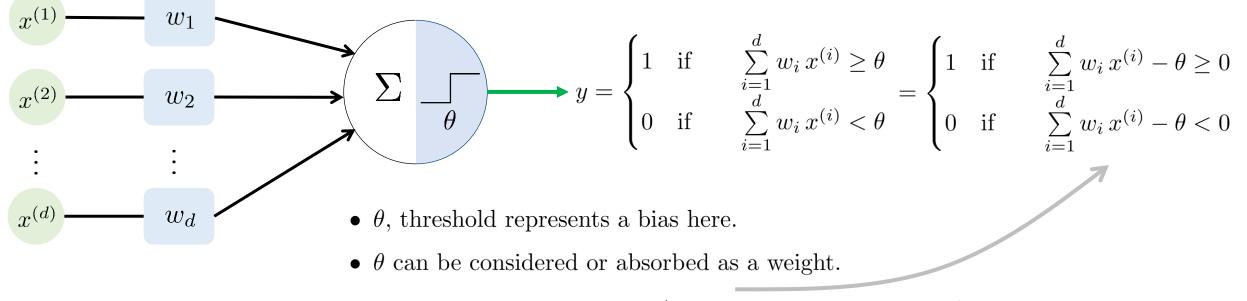
- Can classify if inputs are linearly separable with respect to the output.
  - How to handle the functions/mappings that are not linearly separable e.g., XOR?
- Can handle only boolean inputs.
  - Gives equal or no weightage to the inputs
  - How can we assign different weights to different inputs?
- We hand-code threshold parameter
  - Can we automate the learning process of the parameter?
- To overcome these limitations, another model, known as perception model or perceptron, was proposed by Frank Rosenblatt (1958) and analysed by Minsky and Papert (1969).
  - Inputs real valued, weights used in aggregation
  - Learning of weights and threshold is possible.





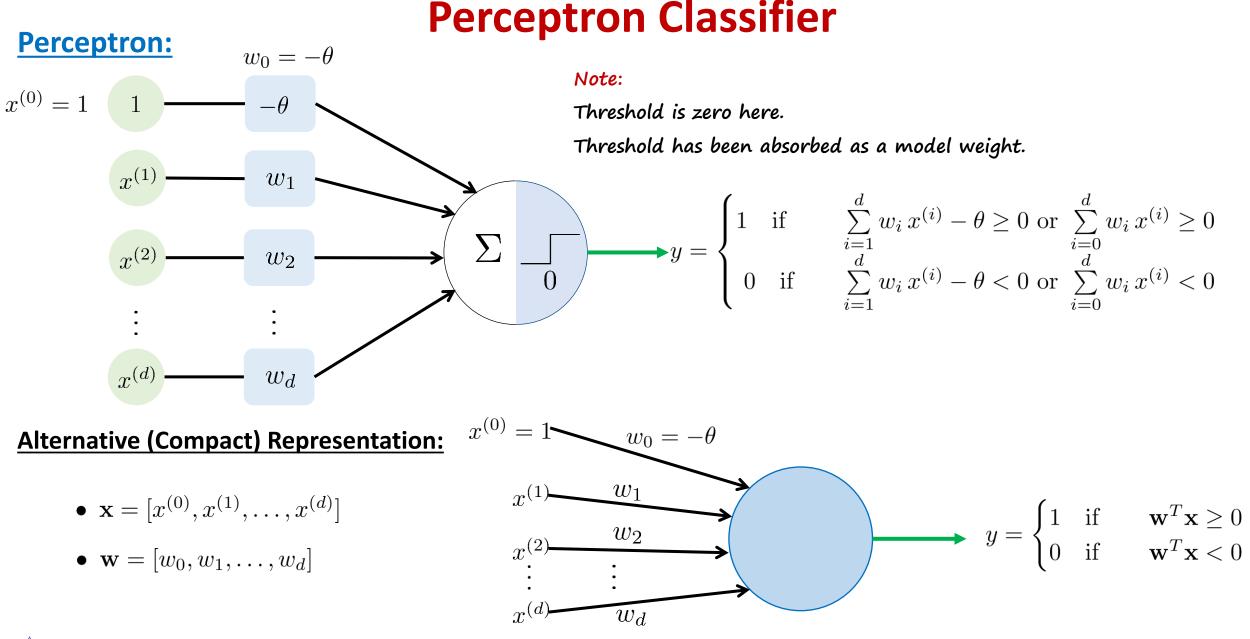
### Perceptron:

- d number of real-valued inputs  $x^{(1)}, x^{(2)}, \ldots, x^{(d)} \in \mathbf{R}$ . (Difference from MP Neuron)
- Boolean output,  $y \in \{0, 1\}$ .
- If sum of inputs is less than  $\theta$ , the output is zero and one otherwise.
- Threshold  $\theta$  and weights  $w_1, w_2, \ldots, w_d$  are model parameters. (Difference from MP Neuron)



• This will make aggregation/thresholding independent of any parameters.

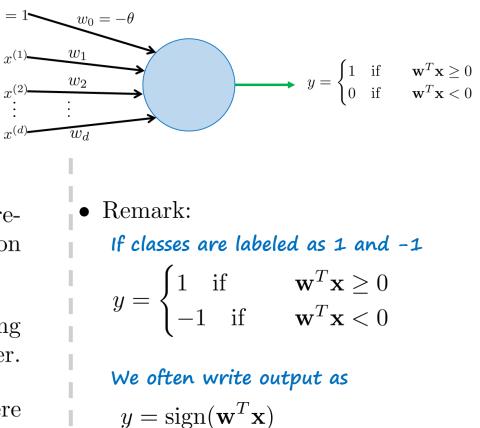
A Not-for-Profit University Source: Perceptron: The Artificial Neuron (An Essential Upgrade To The McCulloch-Pitts Neuron) | by Akshay L Chandra | Towards Data Science





### **Classification using Perceptron:**

- Since  $\mathbf{w}^T \mathbf{x} = 0$  represents a hyper-plane in the *d*-dimensional space, we can use perceptron as a binary classifier if the classes are linearly separable.
- How is this different from MP neuron?
  - Inputs are real-valued.
  - We have real-valued weights in the process of aggregation.
  - We can learn the weights.
- We have seen this before. We obtained exactly same output in logistic regression case before mapping using sigmoid. We refer to logistic regression classifier as an elementary neural network.
- We used logistic function to have differentiable loss function and squishing the output in  $(-\infty, \infty)$  to (0,1) giving us probabilistic view of the classifier.
- How can we learn the weights for the case of perceptron? We note here that we cannot use gradient descent.



sign(.) returns sign of the argument.



# Outline

- Perceptron and Perceptron Classifier
- Perceptron Learning Algorithm
  - Geometric Intuition
- Perceptron Learning Algorithm Convergence



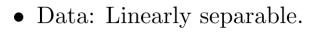
#### **Perceptron Learning Algorithm:**

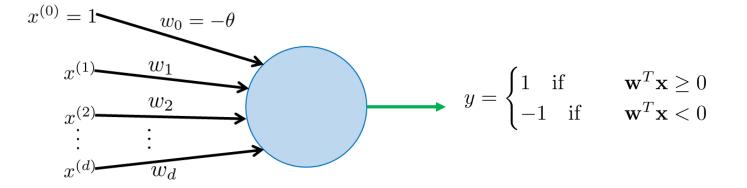
• Assuming that the classes are **linearly separable**, we want to learn **w** given the data.

$$D = \{ (\mathbf{x_1}, y_1), (\mathbf{x_2}, y_2), \dots, (\mathbf{x_n}, y_n) \} \subseteq \mathcal{X}^d \times \mathcal{Y}$$

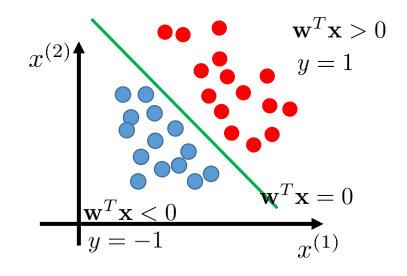
- $\mathcal{Y} = \{0,1\}$  (without loss of generality)  $\mathcal{Y} = \{-1,1\}$
- Classifier:

A Not-for-Profit University





- Key idea: Learn/find a hyperplane characterized by  $\mathbf{w}$  such that
  - $y_i(\mathbf{w}^T \mathbf{x}_i) > 0$  for every  $(\mathbf{x}_i, y_i) \in D$
  - $y_i(\mathbf{w}^T \mathbf{x}_i) > 0$  implies  $\mathbf{x}_i$  is on the correct side of hyperplane.



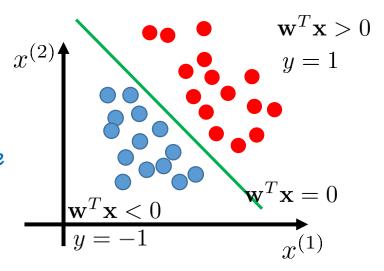
### **Perceptron Learning Algorithm:**

Initialize  $\mathbf{w} = 0$ while TRUE do m = 0for  $(\mathbf{x}_i, y_i) \in \mathcal{D}$  do if  $y_i(\mathbf{w}^T \mathbf{x}_i) \leq 0$  $\mathbf{w} \leftarrow \mathbf{w} + y_i \mathbf{x}_i$  $m \leftarrow m + 1$ end if end for if m = 0break end if end while



(Count the number of misclassifications)

(misclassification for the chosen point) (update weight vector: add a point if true label is 1 and subtract a point otherwise)



#### <u>Perceptron Learning Algorithm – Intuition and Interpretation:</u>

• Visualization of  $\mathbf{w}^T \mathbf{x} = 0$ :

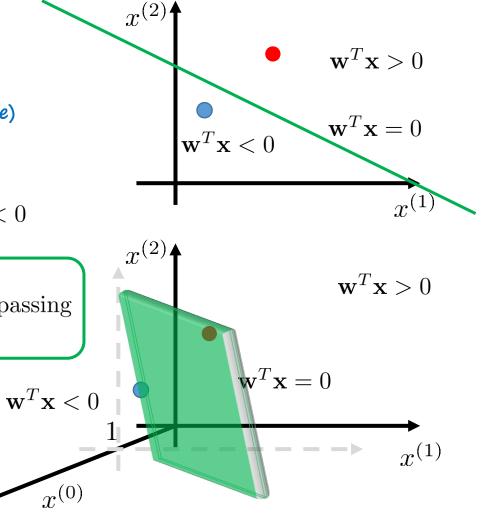
• 
$$\mathbf{x} = [x^{(0)}, x^{(1)}, \dots, x^{(d)}]$$
  $x^{(0)} =$ 

•  $\mathbf{w} = [w_0, w_1, \dots, w_d]$ 

$$\sum_{i=1}^{a} w_i \, x^{(i)} = -w_0$$
 (Hyperplane in d-dimensional space)

1

- Hyper-plane  $\mathbf{w}^T \mathbf{x} = 0$  divides the space into two half-spaces.
  - Positive Half-space  $\mathbf{w}^T \mathbf{x} > 0$  Negative Half-space  $\mathbf{w}^T \mathbf{x} < 0$
- One more interpretation: Considering  $x^{(0)}$  as a dimension,  $\mathbf{w}^T \mathbf{x} = 0$  represents a hyperplane passing through origin in d + 1 dimensional space.



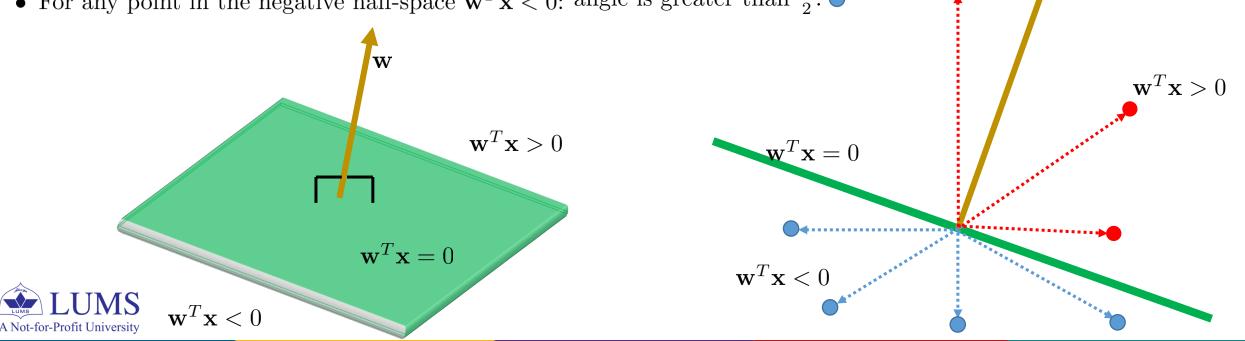


#### **Perceptron Learning Algorithm – Intuition and Interpretation:**

- For any point  $\mathbf{x}_i$ ,  $|\mathbf{w}^T \mathbf{x}_i|$  represents the distance of  $\mathbf{x}$  from the hyper-plane.
- Since every point on the hyper-plane satisfies  $\mathbf{w}^T \mathbf{x} = 0$ , what is the angle,  $\alpha$  between  $\mathbf{w}$  and any  $\mathbf{x}$ ?

$$\cos \alpha = \frac{\mathbf{w}^T \mathbf{x}}{\|\mathbf{w}\|_2 \|\mathbf{x}\|_2} \Rightarrow \alpha = \frac{\pi}{2}.$$

- For any point in the psoitive half-space  $\mathbf{w}^T \mathbf{x} > 0$ : angle is less than  $\frac{\pi}{2}$ .
- For any point in the negative half-space  $\mathbf{w}^T \mathbf{x} < 0$ : angle is greater than  $\frac{\pi}{2}$ .



 $\mathbf{W}$ 

### Perceptron Learning Algorithm – Intuition and Interpretation:

• We want to learn  $\mathbf{w}$  such that  $y_i(\mathbf{w}^T \mathbf{x}_i) > 0$  for each  $(\mathbf{x}_i, y_i) \in \mathcal{D}$ .

Initialize  $\mathbf{w} = 0$ 

while TRUE do

m = 0

for  $(\mathbf{x}_i, y_i) \in \mathcal{D}$  do

end if

break

end for

**if** m = 0

end if

end while

A Not-for-Profit University

if  $y_i(\mathbf{w}^T \mathbf{x}_i) \leq 0$ 

 $\mathbf{w} \leftarrow \mathbf{w} + y_i \mathbf{x}_i$ 

 $m \leftarrow m + 1$ 

• In other words, we require  $\mathbf{w}^T \mathbf{x}_i > 0$  for  $y_i = 1$  and  $\mathbf{w}^T \mathbf{x}_i < 0$  for  $y_i = -1$ <u>Algorithm:</u>

- We make update when  $y_i(\mathbf{w}^T \mathbf{x}_i) \leq 0$ .
  - For example, consider a point  $(\mathbf{x}_i, 1)$  for which

we have  $y_i(\mathbf{w}^T \mathbf{x}_i) \leq 0 \Rightarrow \mathbf{w}^T \mathbf{x}_i \leq 0$ .

- Angle  $\alpha$  between **w** and  $\mathbf{x}_i$  is greater than  $\pi/2$ .
- But we require this angle to be less than  $\pi/2$ .
- Update:  $\mathbf{w}_{new} = \mathbf{w} + \mathbf{x}_i$
- What about angle  $(\alpha_{new})$  bewteen  $\mathbf{w}_{new}$  and  $\mathbf{x}_i$ ?
- Since  $\mathbf{w}_{new}^T \mathbf{x}_i = \mathbf{w}^T \mathbf{x}_i + \mathbf{x}_i^T \mathbf{x}_i \Rightarrow \mathbf{w}_{new}^T \mathbf{x}_i > \mathbf{w}^T \mathbf{x}_i$
- Since  $\cos(\alpha_{\text{new}}) \propto \mathbf{w}_{\text{new}}^T \mathbf{x}_i$  and  $\cos(\alpha) \propto \mathbf{w}^T \mathbf{x}_i$

 $\cos(\alpha_{\rm new}) < \cos(\alpha)$ 

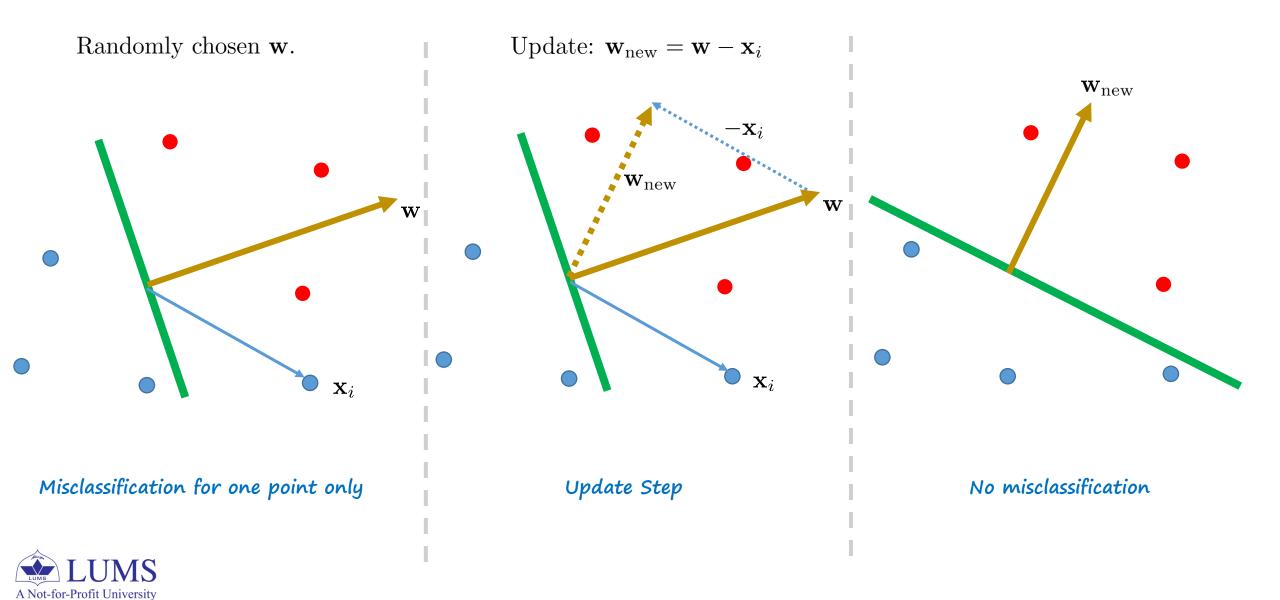
- Consider a point  $(\mathbf{x}_i, -1)$  $y_i(\mathbf{w}^T \mathbf{x}_i) \le 0 \Rightarrow \mathbf{w}^T \mathbf{x}_i \ge 0.$
- $\alpha$  less than  $\pi/2$ .
- Require  $\alpha$  greater than  $\pi/2$ .
- Update:  $\mathbf{w}_{new} = \mathbf{w} \mathbf{x}_i$

• 
$$\mathbf{w}_{new}^T \mathbf{x}_i < \mathbf{w}^T \mathbf{x}_i$$

 $\cos(\alpha_{\rm new}) > \cos(\alpha)$ 

This is exactly we require!

#### **Perceptron Learning Algorithm – Intuition and Interpretation:**



# Outline

- Perceptron and Perceptron Classifier
- Perceptron Learning Algorithm
  - Geometric Intuition
- Perceptron Learning Algorithm Convergence



### Perceptron Learning Algorithm – Proof of Convergence:

#### Assumptions:

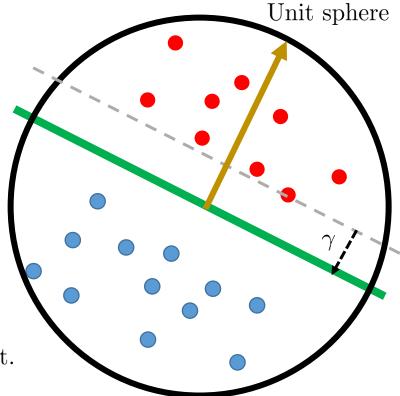
- Data is lineary separable:  $\exists \mathbf{w}^* \text{ such that } y_i(\mathbf{x}_i^T \mathbf{w}^*) > 0 \ \forall (\mathbf{x}_i, y_i) \in D.$
- We rescale each data point and the  $\mathbf{w}^*$  such that

 $||\mathbf{w}^*|| = 1$  and  $||\mathbf{x}_i|| \le 1$  i = 1, 2, ..., n

- $\bullet\,$  All inputs  $\mathbf{x_i}$  live within the unit sphere
- $\mathbf{w}^*$  lies on the unit sphere
- We define the margin of a hyper-plane, denoted by  $\gamma$ , as

 $\gamma = \min_{(\mathbf{x}_i, y_i) \in D} |\mathbf{x}_i^\top \mathbf{w}^*|$ 

•  $\gamma$  is the distance from the hyperplane to the closest data point.





### <u>Perceptron Learning Algorithm – Proof of Convergence:</u>

**Theorem:** Under these assumptions, the perceptron algorithm makes at most  $1/\gamma^2$  misclassifications.

#### **Proof:**

A Not-for-Profit University

- In our algorithm, when  $y_i(\mathbf{w}^T \mathbf{x}_i) \leq 0$ , we update as:  $\mathbf{w}_{new} = \mathbf{w} + y_i \mathbf{x}_i$
- Consider the effect of an update on  $\mathbf{w}_{new}^T \mathbf{w}^*$ :

$$\mathbf{w}_{\text{new}}^T \mathbf{w}^* = (\mathbf{w} + y_i \mathbf{x})_i^T \mathbf{w}^* = \mathbf{w}^T \mathbf{w}^* + y_i (\mathbf{x}_i^T \mathbf{w}^*) \ge \mathbf{w}^T \mathbf{w}^* + \gamma$$
(1)

The inequality follows from the fact:  $\mathbf{w}^*$ , the distance from the hyperplane defined by  $\mathbf{w}^*$  to  $\mathbf{x}_i$  must be at least  $\gamma$  (i.e.,  $y_i(\mathbf{x}_i^T \mathbf{w}^*) = |\mathbf{x}_i^T \mathbf{w}^*| \ge \gamma$ ).

This means that for each update,  $\mathbf{w}^T \mathbf{w}^*$  grows by at least  $\gamma$ .

• Consider the effect of an update on  $\mathbf{w}_{new}^T \mathbf{w}_{new}$ :

$$\mathbf{w}_{\text{new}}^T \mathbf{w}_{\text{new}} = (\mathbf{w} + y_i \mathbf{x}_i)^T (\mathbf{w} + y_i \mathbf{x}_i) = \mathbf{w}^T \mathbf{w} + 2y_i (\mathbf{w}^T \mathbf{x}_i) + y_i^2 (\mathbf{x}_i^T \mathbf{x}) \le \mathbf{w}^T \mathbf{w} + 1 \quad (2)$$

The inequality follows from the fact:  $2y_i(\mathbf{w}^T \mathbf{x}_i) \leq 0$  as we had to make an update.  $y_i^2(\mathbf{x}_i^T \mathbf{x}_i) \leq 1$  as  $y_i^2 = 1$  and all  $\mathbf{x}_i^T \mathbf{x}_i \leq 1$  (because  $||\mathbf{x}_i|| \leq 1$ ).

This means that for each update,  $\mathbf{w}^T \mathbf{w}$  grows by at most 1.

#### Perceptron Learning Algorithm – Proof of Convergence:

**Proof** (continued):

 $\mathbf{w}_{\text{new}}^{T} \mathbf{w}^{*} \ge \mathbf{w}^{T} \mathbf{w}^{*} + \gamma$ (1)  $\mathbf{w}_{\text{new}}^{T} \mathbf{w}_{\text{new}} \le \mathbf{w}^{T} \mathbf{w} + 1$ (2)

After M updates, we have:

- $M\gamma \leq \mathbf{w}^T \mathbf{w}^*$
- $M\gamma \leq \mathbf{w}^T \mathbf{w}^* = |\mathbf{w}^T \mathbf{w}^*| \leq ||\mathbf{w}|| ||\mathbf{w}^*||$
- $M\gamma \leq \|\mathbf{w}\| \|\mathbf{w}^*\| = \|\mathbf{w}\|$
- $M\gamma \le \|\mathbf{w}\| = \sqrt{\mathbf{w}^T \mathbf{w}}$
- $M\gamma \le \|\mathbf{w}\| = \sqrt{\mathbf{w}^T \mathbf{w}} \le \sqrt{M}$
- $M\gamma \leq \sqrt{M} \Rightarrow M^2\gamma^2 \leq M \Rightarrow M \leq \frac{1}{\gamma^2}.$

<u>Theorem is proved since the number of updates is equal to the number of misclassifications!</u> <u>LUMS</u> A Not-for-Profit University

(From (1); each update increases, at least, by gamma) (By Cauchy–Schwartz inequality)

(Unit sphere assumption)

#### **Summary:**

- As can train perceptron to classify given data but cannot be used to estimate the probability of x or generate x given y, Perceptron classifier is discriminative.
- Assumes that the classes are linearly separable.
  - Does not make any assumptions about the data such as feature independence (required for Naïve Bayes).
- We can update the weights (model parameters) using one training data point, and therefore the perceptron classifier is an online learning algorithm.
- Learning Algorithm is based on the principle that it uses mistakes during learning to iteratively update the weights.
- Under certain assumptions, we showed the convergence of the learning algorithm.

